

Ecological Life Sciences ISSN: 1308 7258 (NWSAELS) ID: 2020.15.4.5A0138

Serpil Savcı Fatma Karadağ

Yozgat Bozok University, Yozgat-Turkey serpil.savci@bozok.edu.tr; 0036fatmakaradag@gmail.com

DOI	http://dx.doi.org/10.12739/NWSA.2020.15.4.5A0138		
ORCID ID	0000-0003-2015-2223		
CORRESPONDING AUTHOR		Serpil Savcı	

FAST ADSORPTION OF METHYLENE BLUE BY FILTER COFFEE WASTE

ABSTRACT

In this study, removal of a cationic dye methylene blue by filter coffee grounds as a potential waste was investigated. Systematically, the effect of initial dye concentration, pH and contact time on the adsorption efficiency were determined. Isotherm and kinetic models were studied. Langmuir and Freundlich model were calculated for adsorption of methylene blue. Langmuir model is better fit than Freundlich model ($R^2=0.9892$). The maximum adsorption capacity of filter coffee waste were 312.515 mg/g. Scanning electron microscope (SEM) images were used to record the surface characteristics and morphological features of filter coffee waste can effectively remove methylene blue from aqueous solution.

Keywords: Adsorption, Methylene Blue, Isotherm, Kinetic, SEM

1. INTRODUCTION

Annually, about 1.6 million tons of dyes (reactive, disperse, organic and direct) are produced. Substantial numbers of dyes are used in the textile, printing, leather, paper, food and cosmetic industries [1, 2 and 3]. These dyes are stable, toxic and pour biodegradable in the environment. Many industries waste water treatment plants do not remove the dyes efficiently. They have become a major contaminant of water bodies. It causes various diseases such as teratogenic, carcinogenic, and mutagenic disorders. It damage to human organs due to their toxic effects [4]. Also, wastewater with dye discharged into the aqueous environment without treatment, prevents the passage of sunlight slowing the rate of photosynthesis. This reduces the dissolved oxygen value which negatively affects the ecosystem [5 and 6]. There are many methods for treatment of this waste water such as flocculation, coagulation, adsorption, ultrafiltration, reverse osmosis, electrochemical treatments and photo catalytic oxidation [7, 8, 9, 10, 11 and 12]. Adsorption is one of the most effective methods for treatment of dye wastewater [13]. Although color removal may be obtained with active carbon, it is very expensive. Naturally, cheap, abundant and effective adsorbents have been used for the removal of dyes in recent years [14]. In recent years, researchers were studied large number of adsorbents such as chitin [15], coal gangue [16], almond shell residues [17], sunflower seed hull [18], cucumis sativus peel [19] modified spent tea leaves [20], powdered orange waste [21] for removal of waste water with dyes. Agricultural wastes are the most common raw materials being studied for removal of pollutants from waste water. The spent coffee waste obtained from the treatment of coffee with hot water. In 2011, in the whole world 4.0 million tons spent coffee waste was produces (U.S. Department of Agriculture (USDA)) [22]. There are a few studies that coffee waste can be used as an adsorbent for the removal of pollutants from aqueous solutions [23]. In How to Cite:

Savcı, S. and Karadağ, F., (2020). Fast Adsorption of Methylene Blue by Filter Coffee Waste, Ecological Life Sciences (NWSAELS), 15(4):111-120, DOI: 10.12739/NWSA.2020.15.4.5A0138.

Savcı, S. and Karadağ, F., Ecological Life Sciences (NWSAELS), 5A0138, 2020; 15(4):111-120.



this study the aim was to remove cationic dye pollutants from synthetic wastewater using filter coffee waste as an adsorbent with the batch method. For this purpose, the adsorption capacity of a potential waste product of filters coffee waste for cationic dye methylene blue was studied with the adsorption. The surface morphology studies analyses with SEM. Additionally, the contact time of adsorption, dye concentration and pH parameters were studied to find equilibrium and kinetic parameters.

2. RESEARCH SIGNIFICANCE

The importance of this study is the adsorption of methylene blue using filter coffee waste as an adsorbent, remove of a cationic dye and bringing coffee waste to the economy.

3. MATERIAL AND METHODS

3.1. Filter Coffee Waste

Filter coffee waste was provided a local coffee shop in Turkey. This waste was washed with distilled water to remove color and dirt and dried 50° C for 24 hours in an oven. Figure 1 shows washing step for filter coffee in laboratory.



Figure 1. Washing step for filter coffee in laboratory

3.2. Adsorbate

Methylene blue was purchased from Carlo Erba Reagent. It is a cationic dyestuff (chemical formula $C_{16}H_{18}CIN_3S$, dye purity >90%). Table 1 is presented the characteristics of this dye.

Table 1. Chemical structure and characteristics of methylene blue [24]

Methylene Blue				
Molecular Weight (g/mol)	319.85			
Color	Blue			
λ_{max} (nm)	665			
Dye purity	<90%			
Chemical formula	C ₁₆ H ₁₈ CIN ₃ S			
Structure				



3.3. Surface Morphology Studies

Before observing the SEM, all the samples were fixed on coated with gold and aluminum stubs.

3.4. Bach Adsorption Studies

Adsorption batch experiments were performed 250mL erlenmeyer. The pH was adjusted with 0.1 M HCl or 0.1 M NaOH. The adsorption amount of Methylene blue dye was calculated as follows, Equation 1:

Amount of adsorption $(Q) = \frac{(C_0 - C_t)V}{m}$

(1)

- C_{\circ} : The initial dye concentration (mg/L)
- $\ensuremath{C_{t}}$: The dye concentration after adsorption,
- V: Dye volume (mL)
- m: Adsorbent mass (g) [25].

4. RESULTS AND DISCUSSION

The SEM micrographs of filter coffee waste before and after methylene blue dye adsorption processes are given in Figure. 2-3. When Figure 2 is examined, it appears the no pores in filter coffee waste. After dye adsorption is examined, it appears to be a layered structure.




Figure 2. Filter coffee without dye


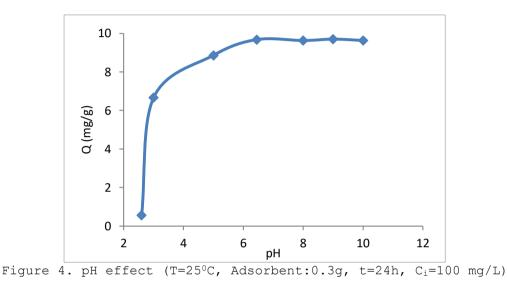


Figure 3. Filter coffee with dye



4.1. Effect of pH

The initial pH value is the most important factor give information about surface characteristic of adsorbent. Effect of pH is given in Figure 4. The effect of pH on the filter coffee waste of methylene blue was researched by varying the initial pH value from 2.6 to 10.0 while fixing the dye concentration at 100 mg/L, temperature at 25° C and adsorbent concentration at 0.3 g/100 mL. Figure 3 is shown that in an increase in adsorption capacity of the adsorbent, together with increased dye removal [26]. As the adsorbent surface begins to gain negative load, the initial pH value is increased. According to the results obtained, optimum pH was chosen as 10.0 considering the removal efficiency of methylene blue.



4.2. Effect of Initial Dye Concentration

With the purpose of investigating the effects of initial concentration of the methylene blue, adsorption experiments were completed with pH 10, 0.3 g adsorbent dosage and temperature 25°C with dye concentrations from 100 to 4000 mg/L. Figure 5 is shown that effect of initial dye concentration. It reached equilibrium at 3500 mg/L.

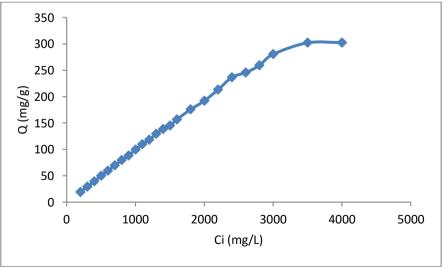


Figure 5. Effect of initial dye concentration



4.3. Effect of Contact Time on Adsorption

Figure 6 shows the effect of time of methylene blue onto filter coffee waste. The results described that there are two stages of adsorption. The first step is fast adsorption and then slows adsorption. Similar results found that Lou et al., (2019) [27].

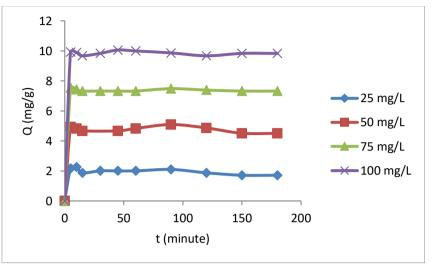


Figure 6. Effect of time

4.4. Isotherm Studies

Adsorption isotherms are used to explain the relationship between adsorbent and adsorbate under fixed equilibrium conditions, in addition to being used to calculate the maximum adsorption capacity. This study calculated the two-parameter isotherms of Langmuir and Freundlich. Table 2 is given that comparison of adsorption capacity from literature. Langmuir model which describes the monolayer adsorption of dye molecules on a homogenous surface with a limited number of identical sites is

given by Equation 2 [28]:

 $\frac{C_e}{q_e} = \frac{1}{K_L} + (\frac{a_L}{K_L})C_e$

(2)

where; C_e is the equilibrium concentration of adsorbate in solution after adsorption (mg/L), q_e is the equilibrium solid phase concentration (mg/g), as well as K_L (L/g) and a_L (L/mg) are the Langmuir constants. However, the Freundlich isotherm supposes a heterogeneous surface with a no uniform distribution and can be expressed by Equation 3:

$$\log q_e = \log K_F + \frac{1}{n} \log C_e \tag{3}$$

where $K_{\rm F}$ (L/g) is the adsorption capacity at unit concentration and 1/n is adsorption intensity [29].

Adsorbent	Dye	Adsorption capacity (mg/g)	References
Degreased Coffee Beans	Malachite Green	55.3	[25]
Magnetic Green Coffee	Methylene Blue	66.2	[30]
Coffee Residues	Methylene Blue	4.68	[31]
Coffee Residues	Methylene Blue	112	[32]
Filter Coffee	Methylene Blue	312.515	This study

Table 2. Comparison of adsorption capacity

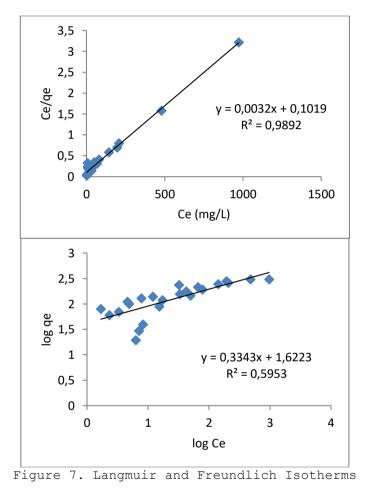


Savcı, S. and Karadağ, F., Ecological Life Sciences (NWSAELS), 5A0138, 2020; 15(4):111-120.

Table 3. Langmuir Constants							
	Adsorbent	Dye	K _L (L/g)	a _L (L/mg)	Qmax (mg/g)	R ²	References
	Filter Coffee	Methylene Blue	9.813	0.0032	312.515	0.9892	This Study

Т	able 4. Freundlich I	sotherm (Constant	
Adsorbent	Dye	n _F	K _F	R ²
Filter Coffee	Methylene Blue	2.991	41.9083	0.5953

Langmuir and Freundlich isotherm models given in Figure 7.



4.5. Kinetic of Adsorption

Pseudo first order, pseudo second order and intraparticle diffusion models were tested for removal of methylene blue onto filter coffee waste (Table 5). The correlation coefficient (R^2) calculated for pseudo second order model and the values were higher than the other models. Pseudo second order kinetic model by:

$$\frac{t}{q_t} = \left[\frac{1}{k_{2,ad}q_{eq}^2}\right] + \frac{1}{q_{eq}}t \tag{4}$$

 k_2 (g/mg•min) is the rate constant for the pseudo-second-order kinetics [33].



Table 5. Pseudo second order kinetic coefficient				
Initial Dye Concentration (mg/L)	qe	k _{2,ad}	R ²	
25	1.737	0.145	0.9926	
50	4.574	0.129	0.9966	
75	7.347	0.946	0.9999	
100	9.803	0.481	0.9999	

Table 6. Intraparticle diffusion constants

Initial Dye Concentration (mg/L)	k_{id} (mg g ⁻¹ dk ^{-1/2})	R ²
25	0.9707	1
50	2.2043	1
75	3.3758	1
100	4.4404	1

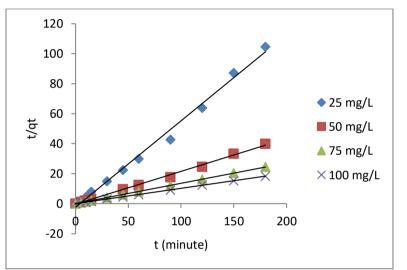


Figure 8. Pseudo second order kinetic model

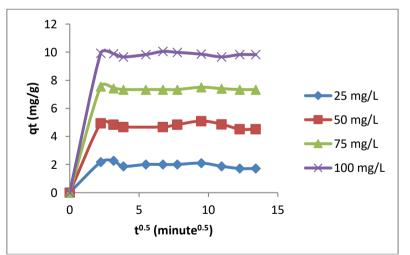


Figure 9. Intraparticle diffusion plot at different concentration for MB adsorption onto filter coffee waste

5. CONCLUSION

In this research, filter coffee waste was evaluated for removal of a cationic textile dye methylene blue. The effect of initial dye concentration, pH and contact time on the adsorption efficiency was studied. Langmuir model is better fit than Freundlich model ($R^2=0.9892$). The maximum adsorption capacity of filter coffee waste was 312.515 mg/g. Scanning Electron Microscope (SEM) images were used to record the surface



characteristics and morphological features of filter coffee waste. The filter coffee waste can use of removal of methylene blue from aqueous solution.

REFERENCES

- [1] Liu, J., Guo, D., Zhou, Y., Wu, Z., Li, W., Zhao, F., and Zheng, X., (2011). Identification of Ancient Textiles from Yingpan, Xinjiang, By Multiple Analytical Techniques. J. Archaeol. Science. 38:1763-1770.
- [2] Nassar, N.N. and Ringsered A., (2011). Rapid Adsorption of Methylene Blue from Aqueous Solutions by Goethite Nanoadsorbents. Environmental Engineering Science. 29:8.
- [3] Liu, J., Wang, N., Zhang, H., and Baeyens J., (2019). Adsorption of Congo Red dye on FexCo3-x04nanoparticles. Journal of Environmental Management. 238:473-483.
- [4] Khorasani, A.C. and Shojaosadati, S.A., (2019). Magmetic Pectin-Chlorella Vulgarisbiosorbent for the Adsorption of Dyes. Journal of Environmental Chemical Engineering. 7:103062.
- [5] Siddique, M.R., Farooq, A., Khalid, A., Farooq, Q., Mahmood, U., Farooq, I.A., and Raja Saleem, F.S., (2009). Thermal-pressure-Mediated Hydrolysis of Reactive Blue 19 Dye. J. Hazard Material. 172(2):1007-1012.
- [6] Chaudhari, A.U., Paul, D., Dhotre, D., and Kodam, K.M., (2017). Effective Biotransformation and Detoxification of Anthraquinone Dye Reactive Blue 4 by Using Aerobic Bacterial Granules. Water Resources. 122:603-613.
- [7] Gupta, V.K., (2009). Application of Low-cost Adsorbents for Dye Removal - a Review. Journal Environ Management. 90(8):2313-2342.
- [8] Jamshidi, M., Ghaedi, M., Dashtian, K., Ghaedi, A.M., Hajati, S., Goudarzi, A., and Alipanahpour, E., (2016). Highly Efficient Simultaneous Ultrasonic Assisted Adsorption of Brilliant Green and Eosin B onto ZnS Nanoparticles Loaded Activated Carbon: Artificial Neural Network Modeling and Central Composite Design Optimization. Spectrochim Acta A. 153:257-267.
- [9] Mosleh, S., Rahimi, M.R., Ghaedi, M., Dashtian, K., and Hajati, S., (2016). Photocatalytic Degradation of Binary Mixture of toxic dyes by HKUST-1 MOF and HKUST-1-SBA-15 in a rotating packed bed reactor under blue LED illumination: central composite design optimization. RSC Adv, 6 (21): 17204-17214.
- [10] Mosleh, S., Rahimi, M.R., Ghaedi, M., Dashtian, K., Hajati, S., (2016). BiPO₄/Bi₂S₃-HKUST-1-MOF as a Novel Blue Light-Driven Photocatalyst for Simultaneous Degradation of Toluidine Blue and Auramine-O Dyes in a New Rotating Packed Bed Reactor: Optimization And Comparison to a Conventional Reactor. RSC Adv. 6(68):63667-63680.
- [11] Mosleh, S., Rahimi, M.R., Ghaedi, M., Dashtian, K., Hajati, S., and Wang, S., (2017). Ag₃PO₄/AgBr/Ag-HKUST-1-MOF Composites as Novel Blue LED Light Active Photocatalyst for Enhanced Degradation of Ternary Mixture of Dyes in a Rotating Packed Bed Reactor. Chem Eng Process. 114:24-38.
- [12] Mondal, S., (2008). Methods of Dye Removal from Dye House Effluent-An Overview, Environmental Engineering Science. 25:3.
- [13] Cestari, A.R., Vieira, E.F., Vieira, G.S., Costa, L.P., Tavares, A.M., and Loh W., (2009). The Removal of Reactive Dyes from Aqueous Solutions Using Chemically Modified Mesoporous Silica in the Presence of Anionic Surfactant—The Temperature Dependence and a Thermodynamic Multivariate Analysis. Journal of Hazardous Material. 161(1):307-316.



- [14] Kallel, F., Bouaziz, F., Chaari, F., Belghith, L., Ghorbel, R., and Chaabouni, S.E., (2016). Interactive Effect of Garlic Straw on the Sorption and Desorption of Direct Red 80 from Aqueous Solution. Process Saf. Environ. Protect. 102:30-43.
- [15] Ma, Z., Liu, D., Zhu, Y., Li, Z., Li, Z., Tian, H., and Liu H., (2016). Graphene Oxide/chitin Nanofibril Composite Foams as Column Adsorbents for Aqueous Pollutants. Carbohydr. Polym. 144:230-237.
- [16] Zhou, L., Zhou, H., Hu, Y., Yan, S., and Yang, J., (2019). Adsorption Removal of Cationic Dyes from Aqueous Solutions Using Ceramicadsorbents Prepared from Industrial Waste Coal Gangue. Journal of Environmental Management. 234:245-252.
- [17] Deniz, F., (2013). Dye Removal by Almond Shell Residues: Studies on Biosorption Performance and Process Design. Mater. Sci. Eng. C. 33(5):2821-2826.
- [18] Oguntimein, G.B., (2015). Biosorption of Dye from Textile Wastewater Effluent onto Alkali Treated Dried Sunflower Seed Hull and Design of a Batch Adsorber. Journal of Environmental Chemical Engineering. 3(4):2647-2661.
- [19] Lee, L.Y., Gan, S., Yin, M.S., Tan, S.S., Lim, X.J.L., and Lam, Y.F., (2016). Effective Removal of Acid Blue 113 Dye Using Overripe Cucumis Sativus Peel as an Eco-Friendly Biosorbent from Agricultural Residue. J. Clean. Prod. 113:194-203.
- [20] Wong, H.H., Tumari, N., Ngadi, N.B., Mohamed, O., Hassan, R., Mat, N.A., and Saidina, A., (2019). Adsorption of Anionic Dyes on Spent Tea Leaves Modified with Polyethyleneimine (PEI-STL). J. Clean. Prod. 206:394-406.
- [21] Irem, S.Q., Mahmood Khan, E., Islam, A., Jamal Hashmat, M., Anwar ul Haq, M., and Afzal, M.T., (2013). Enhanced Removal of Reactive Navy Blue Dye Using Powdered Orange Waste. Ecol. Eng. 58:399-405.
- [22] Kwon, E.E., Yi, H., and Jeon, Y.J., (2013). Sequential co-Production of Biodiesel and Bioethanol with Spent Coffee Grounds. Bioresour Technol. 136:475-480.
- [23] Dai, Y., Zhang, D., and Zhang, K., (2016). Nitrobenzene-Adsorption Capacity of NaOH-modified Spent Coffee Ground from Aqueous Solution. Journal of Taiwan Institute of Chemical Engineering Journal. 68:232-238.
- [24] https://en.wikipedia.org/wiki/Methylene_blue, Availabre: 20.03.2019.
- [25] Baek, M.H., Ijagbemi, C.O., Se-Jin, O., and Kim, D.S., (2010) Removal of Malachite Green from Aqueous Solution Using Degreased Coffee Bean. Journal of Hazardous Materials. 176:820-828.
- [26] Aksu, Z. and Donmez, G., (2003). A comparative Study on the Biosorption Characteristicsof Some Yeasts for Remazol Blue Reactive Dye. Chemosphere. 50(8):1075-1083.
- [27] Lou T., Yan, X., and Wang X., (2019). Chitosan Coated Polyacrylonitrile Nanofibrous Mat for dye Adsorption. International Journal of Biological Macromolecules. 135:919-925.
- [28] Gamoudi, S. and Srasra, E., (2019). Adsorption of Organic Dyes by HDPyp-modified Clay: Effect of Molecular Structure on the Adsorption. Journal of Molecular Structure. 1193:522-531.
- [29] Magdy, Y.H. and Altaher, H., (2018). Kinetic Analysis of the Adsorption of Dyes from High Strength Wastewater Oncement Kiln Dust. Journal of Environmental Chemical Engineering. 6:834-841.
- [30] Zuorro, A., Lavecchia, R., and Natali, S., (2014). Magnetically Modified Agro-industrial Wastes as Efficient and Easily Recoverable Adsorbents For Water Treatment. Chemical Engineering Transactions. 38:349-354.



- [31] Nitayaphat, W., Jintakosol, T., Engkaseth, K., and Wanrakakit, Y., (2015). Removal of Methylene Blue from Aqueous Solution by Coffee Residues. Chiang Mai J. Sci. 42:407-416.
- [32] Orfanos, A., Manariotis, I.D., and Karapanagioti, H.K., (2015). Sorption of Methylene Blue onto Food Industry by Products. Int. Biochar Initiat. Article ID:7046.
- [33] Kulkarni, M.R., Revanth, T., Acharya, A., and Bhat, P., (2017). Resource-Efficient Technologies. Removal of Crystal Violet Dye from Aqueous Solution Using Water Hyacinth: Equilibrium, Kinetics and Thermodynamics Study. Resource-Efficient Technologies. 3:71-77.